

Easy Remote Notification With Wireless Control





Reliable Wireless Communication and Control with Bluetooth® No PC or Software Setup Required

Trigger Warning Lights, Indicator Lights,



Wireless coverage of up to 100 meters in line of sight, with a relay function enabling long-range communication of up to 400 meters!

Voice Annunciators, Alarms, and more!





For equipment and devices where there is concern about serious accidents that could affect human life or property, please refrain from use.

In facilities where medical telemetry equipment is used, there is a possibility of malfunctions or interference due to radio waves, so please be cautious.

When using this product in equipment, machinery, control systems, etc., and designing the system, please consider redundancy.

Please use this product correctly after fully understanding the precautions described in this manual and the user manual.

Simple Notification System

Plug & Play for Easy Start

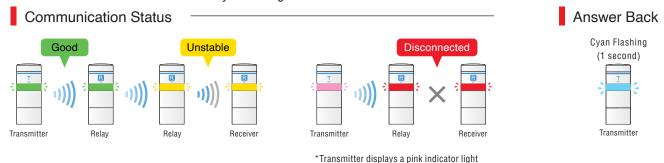
To initiate pairing between the transmitter and receiver units, simply power them on. With no requirement for PC or software configuration, the WIO is ready for immediate use. The wireless range is up to 100 meters in line of sight.



Reliable Wireless Communication

Guaranteed long-distance communication with Bluetooth® technology.

Monitor the communication status by checking the indicator colors.



Relay Function

Use the receiver as a relay* to extend the wireless range up to 400 meters.

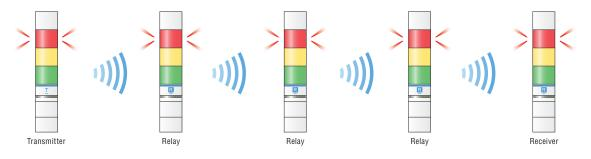
*Change functions via DIP switch



Other Usage Suggestions

You can also use the relay function to have the same output capability as the receiver.

when one or more relays are disconnected



Easy Setup

Easily configure settings with the main unit's settings switch.

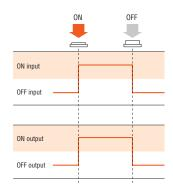
Group ID Configuration

Operate up to 8 groups within the same area.

Level Mode

Synchronize the receiver or relay's ON/OFF output with the transmitter's ON/OFF input.



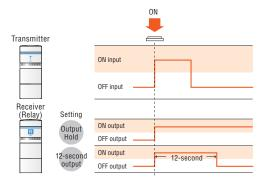


Input Logic Switching

Selectable between A Contact Input / B Contact Input.

One-Shot Mode

Set the receiver's output hold time (output hold / 12-second output).



Connectable Notification Devices

For connection with light					
SKS-M1	SKH-M1	SKP-M1			
SF-M1	SL-M1	LFH-12			
LFH-24	RLR-M1	LR10-02			
LA6-D	NE-A	NE-M1ATB-M			

or a buzzer		
BSV-N	BD-24A	
BDV-15JF	BK-24A	
BKV-31JF	EHS-M1	
EHV-M1		

and sound		
LKEH-02	LKEH-02FV	
RT-24*	RT-24VF*	
RFT-24	RFV-24F	

























*AC adapters (PWS-AD, ADP-001C) cannot be used as power input















▲ The products listed here have wiring examples in the user manual.

Non-Voltage Contact Output Max Voltage: 35V DC Max Current: 250mA

Relay Output, 1a Contact Contact Rating: 30V DC, 3.0A

Improvement Examples



Call for Action System



In the even of unexpected shutdowns beyond operaor control, maintenance personnel are required to resolve the problem. However, they may not be in their office or in close proximity and locating them causes constly delays.

Suggested Recommendations By installing a wireless call light system, maintenance can be notified even in remote locations on site for immediate response.




Error Notifications of Utility Equipment



Errors and malfunctions of utility equipment located in inconspicuous areas of the factory are difficult to notice, and they only become apparent when they affect production equipment.

Suggested Recommendations Using relays is a cost-effective method to render the statuses of equipment more visible in inconspicuous areas, ensuring they are easily noticed and not forgotten.



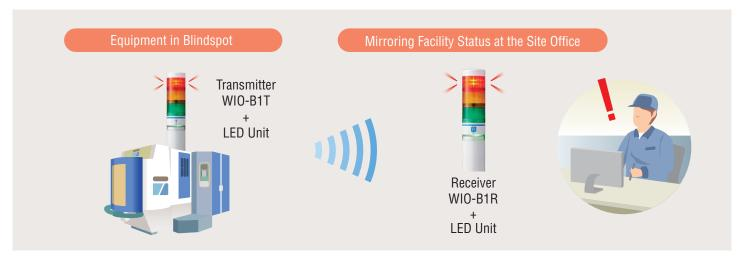


Visualization of Equipment in Blindspots



Poor visibility from the on-site office prevents staff from seeing the equipment operation status. This leads to delayed responses to processing completion and equiment shutdown, resulting in decreased productivity.

By installing signal lights that mirror the equipment in a visible location from the on-site office, response times to issues and problems improve to maximize productivity and efficiency.





Blindspot Alert System



Pedestrians may not be conscious of an oncoming forklift posing a potential collision risk with the forklift operator and other pedestrians.



Implementing the WIO system that triggers both audible alarms and visual signals when a forklift is approaching can effectively notify the forklift operator and pedestrians, contributing to the proactive prevention of accidents.



Specifications

	Transmitter	Receiver (Relay)	Receiver + LED Unit	Andon Kit	
	Ţ	0			
Model	WIO-B1T	WIO-B1R	WIO-B1R-RYG	WIO-B1S-001	
Rated Voltage	12-24V DC (24V DC when LED unit or buzzer unit is installed)				
Input/Output	7 points (1 point dedicated to buzzer)/None	1 point/5 points (no-voltage contact output) 1 point (relay output)	1 point/5 points (no-voltage contact output) 1 point (relay output)	Transmitter: 7 points (1 point dedicated to buzzer)/ None Receiver: 1 point/5 points (no-voltage contact output) 1 point (relay output)	
Protection Rating	IP65 (IEC 60529), TYPE 4X,13 (NEMA, UL50E) Upright				
Main Body Dimensions/ Mounting	Φ60×Height 147mm/M4×3 points				
Mounting Location/Direction	Indoor/Upright				
Wireless Specifications					
Communication Standard	Bluetooth® 5.0(Bluetooth Low Energy)				
Communication Range	Line of sight approximately 100m (reference value)				
Communication Configuration	Transmitter:Receiver = 1:1				
Group ID Configuration	Up to 8 groups can be configured				
Relay Function	- ✓ (up to 3 units/1 group)				

Optional Parts

Desktop Platform SZW-003W



LED Unit (Multi Color) LR6-E-MZ



LED Unit LR6-E-R/Y/G/B/C



Buzzer Unit LR6-BW

Universal AC Adapter ADP-001C*4



LED Unit (Clear Lens)

LR6-E-RZ/YZ/GZ/BZ

- * 1 Used only when mounted on POLE22- \square AT, POLE22- \square AN * 2 Used only when mounted on POLE22- \square AN
- *3 Used only when mounted on POLE22- \Box AT *4 Comes with a global-compatible conversion adapter

- Wall Mounting Bracket SZK-003 W, SZK-001U*1
- Threaded Poles POLE22- \square AT, POLE22- \square AN (Usable only when installed with SZP-003W) Choose from 100 or 300.
- Circular Multi-Pitch Bracket SZP-001W*2, SZP-002U*2, SZP-003W*2, SZW-001W
- Folding Bracket SZQ-001W*2
- L-bracket SZL-001*3
- Desktop Platform SZW-002W

PATLITE Corporation

PATLITE (U.S.A.) Corporation PATLITE MEXICO S.A. de C.V.

PATLITE Europe GmbH PATLITE UK LTD

PATLITE (CHINA) Corporation

PATLITE KOREA CO., LTD. PATLITE TAIWAN CO., LTD. PATLITE (THAILAND) CO., LTD. PATLITE (SINGAPORE) PTE LTD

PT. PATLITE INDONESIA

www.patlite.com



To ensure correct use of these products, read the "instruction Manual" prior to use. Failure to follow all safeguards can result in fire, electric shock, or other accidents. Specifications are subject to change without notice.